


Tel:240-252-7368(USA) Fax: 240-252-7376(USA) techsupport@elabscience.com Website: www.elabscience.com

ELP3 Polyclonal Antibody

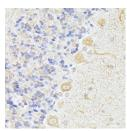
Reactivity Catalog No. E-AB-68032 H,M,R Storage Store at -20°C. Avoid freeze / thaw cycles. Rabbit Host **Applications** WB,IHC **Isotype IgG**

Note: Centrifuge before opening to ensure complete recovery of vial contents.

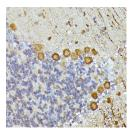
Images



Western blot analysis of extracts of Mouse kidney using ELP3 Polyclonal Antibody at dilution of 1:1000.



Immunohistochemistry of paraffinembedded Rat cerebellum using ELP3 Polyclonal Antibody at dilution of 1:100 (40x lens).



Immunohistochemistry of paraffinembedded Mouse cerebellum using ELP3 Polyclonal Antibody at dilution of 1:100 (40x lens).

Immunogen Information

Immunogen Recombinant fusion protein of human ELP3

(NP_060561.3).

GeneID 55140 **Swissprot Q9H9T3** ELP3,KAT9 **Synonyms**

Product Information

Calculated MW 49kDa/52kDa/60kDa/62kDa

Observed MW 62kDa

Buffer PBS with 0.02% sodium azide, 50% glycerol, pH7.3.

Purify Affinity purification

Dilution WB 1:500-1:2000 IHC 1:50-1:200

Background

ELP3 is the catalytic subunit of the histone acetyltransferase elongator complex, which contributes to transcript elongation and also regulates the maturation of projection neurons. Catalytic histone acetyltransferase subunit of the RNA polymerase II elongator complex, which is a component of the RNA polymerase II (Pol II) holoenzyme and is involved in transcriptional elongation. Elongator may play a role in chromatin remodeling and is involved in acetylation of histones H3 and probably H4. May also have a methyltransferase activity. Involved in cell migration.